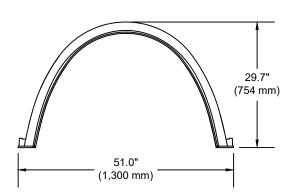
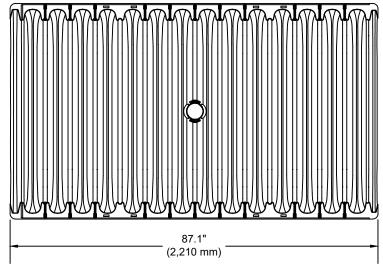
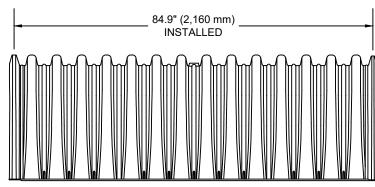


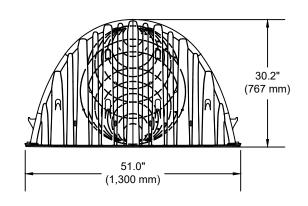
Chamber Specifications	
Chamber Size (L x W x H)	87.1" x 51.0" x 29.7" (2,210 x 1,300 x 754 mm)
Installed Length	84.9" (2,160 mm)
Chamber Storage	46.6 ft <sup>3</sup> (1.32 m <sup>3</sup> )
Min. Installed Storage*	75.0 ft <sup>3</sup> (2.12m <sup>3</sup> )
Weight / Chamber	69 lbs (31 kg)
Chambers / Pallet	33
Approx. Weight / Pallet	2,360 lbs (1,070 kg)

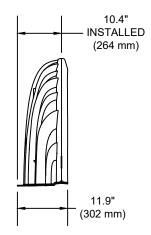






End Cap Specifications	
End Cap Size (L x W x H)	11.9" x 51.0" x 30.2" (302 x 1,300 x 767 mm)
Installed Length	10.4" (264 mm)
End Cap Storage	3.42 ft <sup>3</sup> (0.09 m <sup>3</sup> )
Min. Installed Storage*	14.5 ft <sup>3</sup> (0.41 m <sup>3</sup> )
Weight	13.2 lbs (5.99 kg)





\*ASSUMES 6" (150 mm) STONE ABOVE CHAMBERS/END CAPS, 6" (150 mm) OF STONE FOR FOUNDATION STONE, 6" (150 mm) OF STONE BETWEEN CHAMBERS/END CAPS, 12" (300 mm) OF STONE PERIMETER IN FRONT OF END CAPS AND 40% STONE POROSITY.

